#### Profile of the foreign-born population in

# **Prince George's County, Maryland**

## Immigrant population

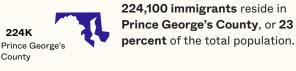
The foreign-born population in Prince George's County and Maryland represent an important and diverse share of their local communities, many of whom live in mixed-status families.

#### Prince George's County



946K

Maryland



## Population at risk of deportation



**124,700 non-citizens** residing in **Prince George's County** are potentially at risk of deportation.



435K

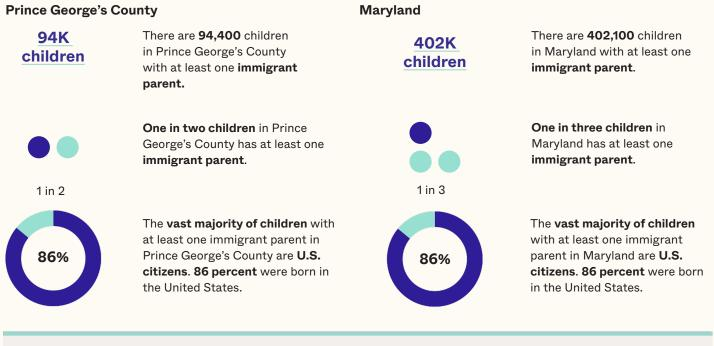
**435,100 non-citizens** residing in **Maryland** are potentially at risk of deportation.

population.

946,000 immigrants reside in

Maryland, or 15 percent of the total

### Children and families



#### Local community ties



**156,200** immigrants have lived in Prince George's County **since 2009 or earlier**.



**105,000** immigrants in the Washington D.C. metro area are **entrepreneurs**.\*



At least **46,600** homes in Prince George's County are **owned by immigrants**.



**35,500** immigrants in Prince George's County are **students** enrolled in pre-K through college or graduate school.

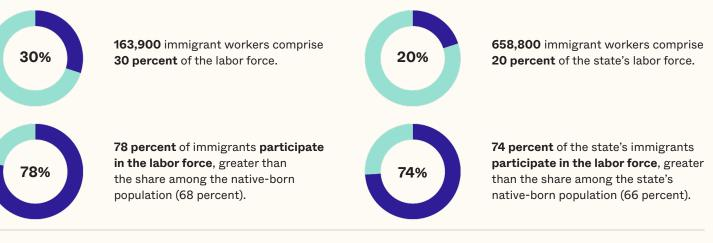
## Economic and labor force contributions

Immigrants in the Washington D.C. metro area, which includes Prince George's County, and Maryland contribute critical tax dollars to the local economy and are indispensable members of the workforce.

Washington D.C. Metro Area		Maryland	
\$65.9B	Immigrant-led households <b>earned \$65.9</b> billion.	\$40.6B	Immigrant-led households <b>earned \$40.6</b> billion.
\$6.2B	Immigrants contributed <b>\$6.2 billion</b> in combined <b>state and local taxes</b> .	\$4.2B	Immigrants contributed <b>\$4.2 billion</b> in combined <b>state and local taxes</b> .
\$13.3B	Immigrants contributed <b>\$13.3 billion</b> in <b>federal taxes</b> .	\$7.5B	Immigrants contributed <b>\$7.5 billion</b> in <b>federal taxes</b> .
\$46.4B	This means immigrant-led households have an estimated <b>\$46.4 billion</b> in <b>spending power</b> .	\$28.9B	This means immigrant-led households have an estimated <b>\$28.9 billion</b> in <b>spending power.</b>

### Labor force participation

#### Prince George's County



Maryland

#### Sources

American Immigration Council:

"Map the Impact," available through <u>https://www.</u> americanimmigrationcouncil.org.

#### U.S. Census Bureau:

"Age and Nativity of Own Children under 18 Years in Families and Subfamilies by Nativity of Parents," 2021 American Community Survey (ACS) 1-Year Estimates, available through <u>https://data.census.gov</u>.

Analysis of 2021 ACS 5-Year Estimates Public Use Microdata Sample by a Vera researcher, available through https://usa.ipums.org/usa.

"Selected Characteristics of the Foreign-Born Population by Period of Entry into the United States," 2021 ACS 5-Year Estimates, available through <u>https://data.census.gov</u>.

"Selected Characteristics of the Native and Foreign-Born Populations," 2021 ACS 5-Year Estimates, available through https://data.census.gov.

